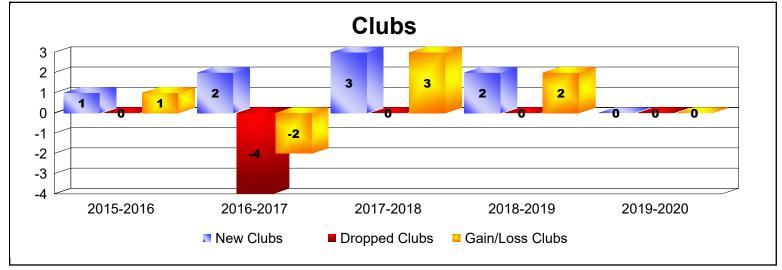
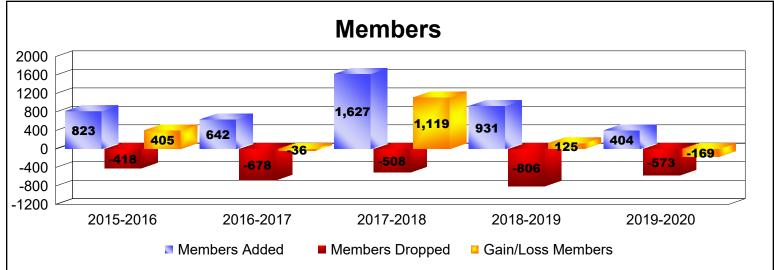
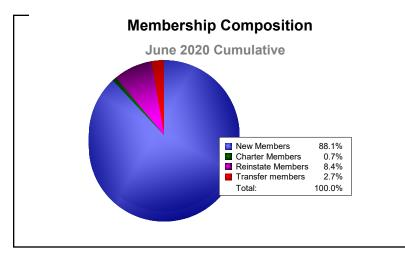
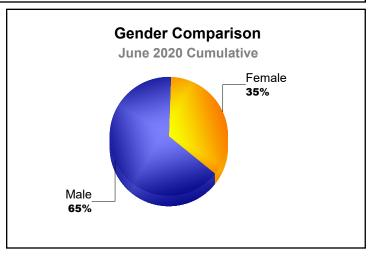
District 300C1 As of June 2020 Cumulative

| Year | New Clubs | Dropped Clubs | Gain/ Loss Clubs | New Members | Charter Members | Reinstate Members | Transfer Members | Total Member Added | Total Members Dropped | Gain/ Loss Members |
|-----------|--------------|------------------|------------------------|----------------|--------------------|----------------------|---------------------|--------------------------|-----------------------------|--------------------------|
| 2015-2016 | 1 | 0 | 1 | 660 | 112 | 36 | 15 | 823 | -418 | 405 |
| 2016-2017 | 2 | -4 | -2 | 476 | 88 | 64 | 14 | 642 | -678 | -36 |
| 2017-2018 | 3 | 0 | 3 | 1496 | 96 | 29 | 6 | 1627 | -508 | 1119 |
| 2018-2019 | 2 | 0 | 2 | 789 | 88 | 42 | 12 | 931 | -806 | 125 |
| 2019-2020 | 0 | 0 | 0 | 356 | 3 | 34 | 11 | 404 | -573 | -169 |
| Average | 2 | -1 | 1 | 755 | 77 | 41 | 12 | 885 | -597 | 289 |









MBR0065 Page 1 of 1 7/7/2020 3:42:50AM